



REGIONAL AIRCRAFT INTERIOR CONVERSIONS



Overview of Regional Aircraft Interior Conversions

As an emerging trend, semi-private travel, or "hop-on" jet service as it is sometimes called, promises to grow in popularity for years to come. This presents a unique opportunity for operators in this market. The savvy operator is aware of this and is looking to stand out amongst the competition in the aviation industry. That could mean anything from sourcing your first aircraft to finalizing interior cabin design plans.

Who We Are:

C&L Aviation Group is an approved supplier and trusted maintenance facility for prompt and precise aircraft customization and conversion and we have helped customers all over the world with every aspect of this process. Our team of designers, engineers, fabricators, and maintenance technicians offer flawlessly finished and detailed upholstery, cabinetry, flooring, and interior panels to meet your required level of regional aircraft conversion.

C&L is located in Bangor, ME, in a 200,000 Sq. Ft. Part 145 repair station, designed to offer a One-Stop Solution, performing regional maintenance and high-end reconfiguration and refurbishment work to achieve your goals of transforming a regional aircraft to give it a more luxurious look and feel.

Our facility, which includes two maintenance hangars, interior shop, avionics shop, component shop, and spare parts warehouses, has all been organized with your niche industry in mind.

Options for your Regional Aircraft Conversion:

- Seating
- Flooring
- Upgraded interior panels
- Cabinetry
- Lighting & in-seat power
- Interior hydrographics
- Upgraded lav & galley
- In-flight entertainment (IFE)
- Sound dampening






User Support Reference Guide

C&L offers numerous programs and support features to meet the needs of its customers with industry-leading components and an ever-expanding inventory of world-class options and accessories.

Below you will find a reference guide to access C&L's most up-to-date interior offerings..

Seating	Page 3
Flooring	Page 4
Upgraded Interior Panels	Page 5
Cabinetry and Doors	Page 6
Lighting and In-Seat Power	Page 6
Interior Hydrographics	Page 7
Lavatory and Galley	Page 8
In-Flight Entertainment	Page 9
Sound Dampening	Page 9
Interior Packages: 30-Seat	Page 10
Interior Package: Space Jet	Page 11
Interior Package: VIP	Page 12





Seating

More than any other aspect of your aircraft's interior, the seats define the space. That's where your passengers will spend their time, where they will get comfortable, and what will ultimately determine if your passengers decide to fly with you again. That's a lot of pressure, which is why there is so much to consider when deciding on your seats, including design, colors, materials, size, spacing, and more.


C&L is ready to help you with all these choices and we offer all of the following options:

- Seat redesign
- Repair of seat frames
- Paint or powder coating of seat frames and other metal areas in the aircraft
- Re-foaming of seat back and bottom cushions
- Re-upholstering of seat cushions in fabric, ultraleather or leather
- · Upgrade to business or first-class seating
- Color matched seat belts
- Plating of seat belt buckles
- Hydro dipping and painting of tray tables, bulkheads, lav sinks, and other areas









Flooring

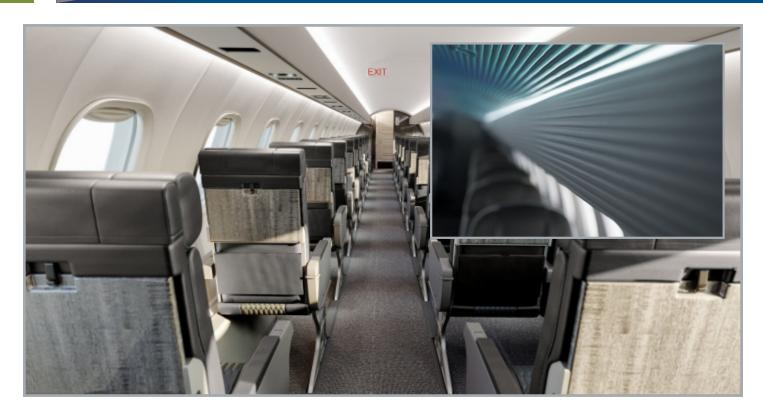
There are several factors to consider when evaluating your aircraft flooring options. We've worked with customers on a wide range of flooring needs, from very durable, easy to clean, to ultra-plush, with intricate design patterns.

We're here to help you with the following:

- · Custom carpeting
- · Laminate or tile flooring
- Flat floor installation







Upgraded Interior Panels

There are several options that can make your regional aircraft feel upscale and luxurious for your passengers, from different sidewall panel colors and textures, to the complete removal of overhead bins allowing for more headroom and a spacious cabin feel.

We are ready to assist you with all of the following:

- · Overhead bin refurbishment
- · Overhead bin removal
- Design, manufacture, and installation of custom ceiling and valence panels
- Painting of ceiling and valence panels
- Covering of ceiling and valence panels in leather or ultra-leather
- Re-designed PSU in line with seat re-configuration
- · Sidewalls:
 - » Removal of Polyvinyl Flouride coating and painting with color-matched paint
 - » Removal of Polyvinyl Flouride coating and covering with leather or ultra-leather
 - » New sidewall panels







Cabinetry, Doors, and Partitions

Are you looking to stand out with custom features and accents in your aircraft? We have a full cabinetry shop on-site and can assist you with all of the cabinetry needs you might have, including:

- Custom PAX cabin cabinets painted or in hydrographic finishes
- Addition of pocket doors
- Passenger side rail (drink rail) in VIP cabin
- Upgraded patricians and bulkheads
- Installation of divans, club tables, and dining tables
- Re-designed PSU in line with seat re-configuration

Lighting and In-Seat Power


Access to in-seat power, USB outlets, and the right cabin lighting are important as they affect a passenger's experience. We offer the following options:

- LED warm light and warm white light options (door to rear bulkhead) and galley and lavatory
- High-end cabin lighting with multi-colors and dimming capabilities
- Restructure the light mounting to take additional LED lighting and increase light in the passenger area
- Installation of electrical power outlets
- Installation of USB outlets
- STC approval as required



Paul Woodward +1 888 777 1543

+1 888 777 1543 paul.w@cla.aero cla.aero



Interior Hydrographics


A hydrographic finish can help establish the aesthetic you want to project to your passengers. From traditional woodwork to trendy patterns, hydrographics allow you to re-imagine your aircraft interior. Dozens of finishes are available to create your cabin's unique look.

Options include:

- Bulkheads
- Doors
- Cabinets
- Tables
- Accent pieces
- Drink rails
- Countertops
- Galleys
- · Lavatory sinks
- And more







Updated Lavatory and Galley

In addition to enhancing the appearance of your galley and lavatory, we are here to help you with any and all customizations needed to provide your passengers with the right food and beverage accessory requirements.


Options include:

- Galley modification
- · Food and beverage accessories
- Refinish of galley units
- · Storage units
- Lavatory refurbishment
- Wall covering
- Custom cabinets
- Lighting
- Plating and powder coating of lav accessories
- Upgraded lighting and faucets



Paul Woodward +1 888 777 1543

+1 888 /// 1543 paul.w@cla.aero cla.aero



In-Flight Entertainment

In today's society, it's hard to imagine any flight without access to the internet and entertainment options. We are partnered with and distributors of many major avionics providers for the industry, and fully qualified to install whatever system you need. Our services include:

- In-flight Wifi systems
- Upgraded sound systems and PA systems.
- On-board TV, moving map

Sound Dampening

C&L's options can include the following:

- An extra layer of insulation to provide additional sound dampening
- More economical, though not the most effective option available
- Higher-level sound dampening system for maximum effectiveness








Convenient Packages

At C&L, we have created convenient options bundled together to make your planning as streamlined and easy as possible. All options are completely customizable, and the following packages will give you possible options to achieve your particular vision and goals.

Option 1: 30-Seat

- Recover dado panels and bulkheads
- Change floor carpeting and laminate in entrance, galley, and lavatory
- Install new style leather seat covers and re-web all seat belts, including flight attendant seats
- Replace pilot and co-pilot seat covers
- Remove Tedlar / vinyl wall coating, repair panels, seal and paint entire existing interior (less cockpit) to look like white leather (including burn certs), replace all inner window plexiglass panels
- R&R of Interior









Option 2: Space Jet

- · Remove overhead bins
- Replace with new ceiling and valence panels
- Change floor carpeting and laminate in entrance, galley, and lavatory
- Remove Tedlar / vinyl wall coating, build up surface, seal and paint entire existing interior (less cockpit) to look like white leather (including burn certs), replace inner window plexiglass
- Re-foaming of seat backs
- Recover seats with leather
- Install new LED lighting
- Install a forward wardrobe closet
- Replace all PAX seat hydrolocks
- Replace pilot and co-pilot seat covers
- Install power outlets for each seat in PAX compartment
- Hydro-dip tray tables, bulkheads, and lav sink
- R&R Interior
- Engineering
- 30 seat STC plus installation









Option 3: VIP

- · Remove overhead bins
- Replace with new ceiling and valence panels
- Change floor carpeting and laminate in entrance, galley, and lavatory
- Remove Tedlar / vinyl wall coating, build up surface, seal and paint entire existing interior (less cockpit) to look like white leather (including burn certs), replace inner window plexiglass
- Recover seats with leather
- Install new LED lighting
- Install a forward wardrobe closet
- Replace all PAX seat hydrolocks
- Replace pilot and co-pilot seat covers
- Install power outlets for each seat in PAX compartment
- Hydro-dip tray tables, bulkheads, and lav sink
- R&R Interior
- Engineering
- Flat floor STC plus installation









FEATURES AND BENEFITS OF WORKING WITH US

- One-Stop Solution for regional aircraft conversions
- FAA and EASA approved
- OEM Endorsed
- In-house engineering for customization and STC development
- Decades of technical knwledge and experience on dozens of airframes.
- Project manager dedicated to every detail of your aircraft
- Transparent and easy-to-understand quoting/billing process
- Parts programs designed to save you time and money

